Long-term Treatment of Patients with Eosinophilic Gastritis and/or Eosinophilic Duodenitis with Lirentelimab, a Monoclonal Antibody Against Siglec-8

Kathryn A. Peterson MD¹, Mirna Chehade MD MPH², Joseph A. Murray MD³, Gary W. Falk MD⁴, Nirmala Gonsalves MD⁵, Robert M. Genta MD⁶, Marc E. Rothenberg MD PhD⁷, Adam C. Bledsoe MD³, Sandy R. Durrani MD⁷, Michael Vaezi MD⁶, Camilla Shaw BSN RN⁶, Henrik S. Rasmussen MD PhD⁶, Bhupinder Singh MD⁶, Alan T. Chang⁶, Amol P. Kamboj MD⁶, Ikuo Hirano MD⁶, Evan S. Dellon MD MPH¹⁰

¹University of Utah, Salt Lake City, UT; ²Icahn School of Medicine at Mount Sinai, New York, NY; ³Mayo Clinic Rochester, Rochester, MN; ⁴University of Pennsylvania, Philadelphia, PA; ⁵Northwestern University, Chicago, IL; ⁶Baylor College of Medicine, Houston, TX; ⁷Division of Allergy and Immunology, Cincinnati Children's Hospital, University of Cincinnati College of Medicine, Cincinnati, OH; ⁸Vanderbilt University, Nashville, TN; ⁹Allakos, Inc., Redwood City, CA.; ¹⁰University of North Carolina, Chapel Hill, NC

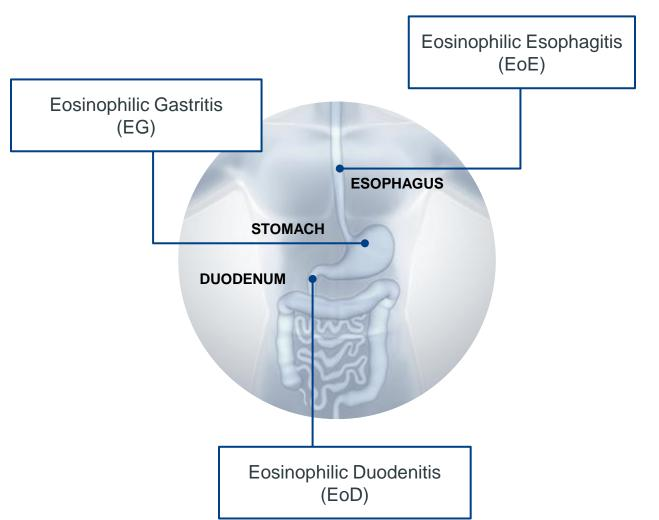
ISDE 2021 Virtual September 27th – 30th 2021



Disclosures

- Dr. Kathryn Peterson is an investigator in the ENIGMA study
- Lirentelimab is an investigational drug candidate and is not FDA/EMA approved
- This study is in progress. Data presented are current as of 3/3/2021

Eosinophilic Gastrointestinal Diseases (EGIDs)



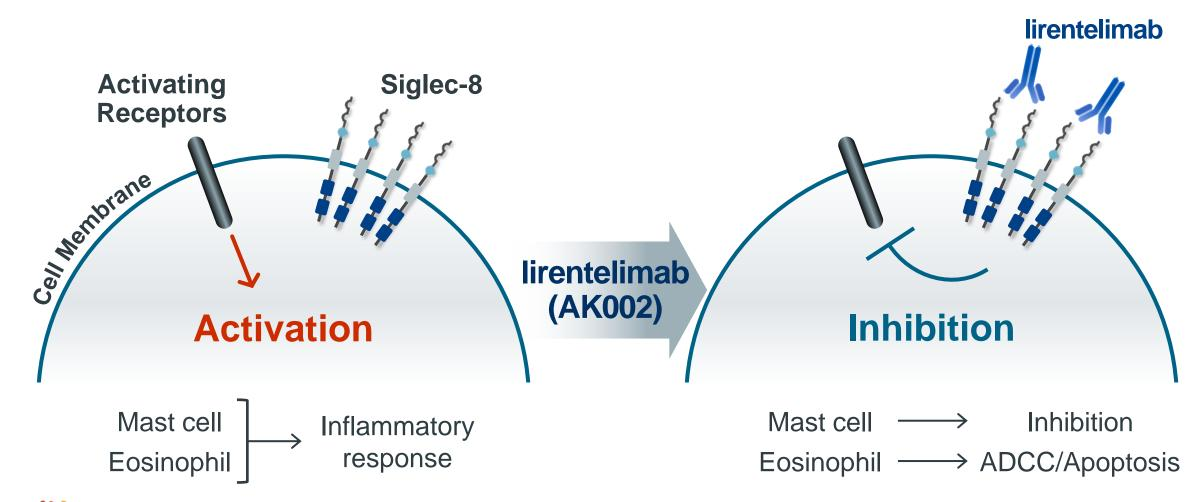
EG, EoD, EoE

Chronic Eosinophilic Inflammation of the Stomach, Duodenum, or Esophagus

- Eosinophils and mast cells are important drivers of disease
- Symptoms: abdominal pain, nausea, early satiety, loss of appetite, bloating, abdominal cramping, vomiting, diarrhea, and dysphagia
- No FDA approved treatment for EG, EoD, or EoE
- Current standard of care: diet and/or steroids



Lirentelimab (AK002) Targets Siglec-8 on Eosinophils and Mast Cells







ENIGMA Phase 2 Study Summary

INCLUSION CRITERIA

- Patient-reported active moderate-tosevere symptoms per the EG/EoD **Questionnaire**©
 - Captures the symptoms of EG/EoD patients on a daily basis
 - Measures 8 symptoms each on a scale of 0-10; Total Symptom Score: (TSS) 80 points

 - Abdominal pain Loss of appetite
 - Nausea
- Abdominal cramping
- Vomiting
- Bloating
- Early satiety
- Diarrhea
- Symptom criteria: weekly average ≥3 to 10 for abdominal pain, nausea, or diarrhea for at least 2 weeks
- Biopsy-confirmed EG and/or EoD
 - EG: ≥30 eos/hpf in 5 hpfs (stomach)
 - **EoD**: ≥30 eos/hpf in 3 hpfs (duodenum)

STUDY DESIGN

- Phase 2 multi-center, randomized, doubleblind, placebo-controlled study
- 65 Patients 3 arms, 4 monthly doses
 - 21 patients 0.3, 1.0, 3.0, 3.0 mg/kg lirentelimab
 - 22 patients 0.3, 1.0, 1.0, 1.0 mg/kg lirentelimab
 - 22 patients placebo
- Primary endpoint: Mean % reduction in tissue eosinophils from baseline to day 99
- Secondary endpoints
- % Treatment responders (>75% reduction in tissue eosinophil counts AND >30% reduction in symptoms (TSS) from baseline to 2 weeks post-last dose)
- Mean % reduction in TSS from baseline to 2 weeks post-last dose

RANDOMIZED STUDY RESULTS				
Prespecified Endpoints		lirentelimab (n=39)	Placebo (n=20)	
1° - Tissue Eosinophils	% Δ	-95%	+10%	
	p-value	<0.0001	-	
2° - Treatment Responders	%	69%	5%	
	p-value	0.0008	-	
2° - TSS	% Δ	-53%	-24%	
	p-value	0.0012	-	

- All primary and secondary endpoints met in the first randomized trial in patients with EG and EoD
- · Generally well tolerated



Open-Label Extension (OLE) Study Aim & Design

Study Aim

Determine safety and efficacy of long-term use of lirentelimab for treatment of EG and/or EoD

Study Design

- Patients who completed ENIGMA had the option to receive lirentelimab in an OLE study
- Patients enrolled in the OLE received up to 26 monthly lirentelimab infusions, administered intravenously every 28 days, titrated up to 3.0 mg/kg
- Patients underwent an upper endoscopy with biopsy on Days 323 (week 46) and 659 (week 94) from entering ENIGMA



OLE Interim Analysis

Patient Population

- 58 of 59 eligible patients entered the OLE study
- As of 3/3/2021,
 - 34 patients ongoing
 - 26 patients have completed ≥94 weeks, average ~104 weeks
 - 8 patients with <94 weeks, average ~82 weeks
 - 24 patients no longer on treatment, average of ~49 weeks

Baseline Characteristics

Patient Characteristics		Enrolled in OLE (N=58)
Age, years Mean (Range)		41 (18-74)
Female		60%
White		93%
Gla Eosinophils/hpf, Mean (Range)		74 (33-201)
Gla Mast Cells/hpf, Mean (Range)		60 (20-114)
Total Symptom Score [0-80], Mean (Range)		32 (6-61)
% of Patients (n) by AECb/μL	<500	69% (40)
	≥500	31% (18)
% of Patients (n) with Histologic EoEc		36% (21)

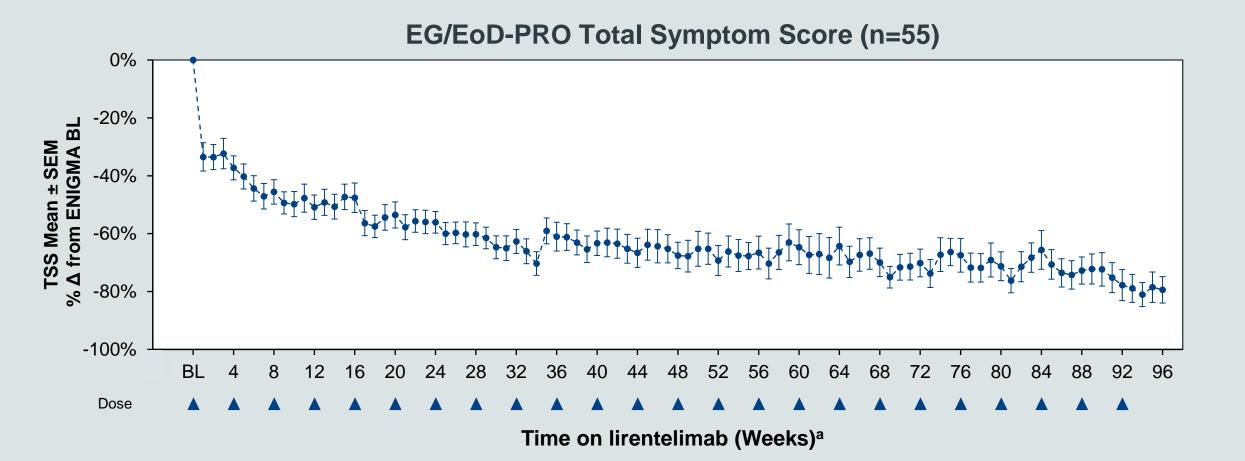


a Gastrointestinal; Gastric (5 hpfs) or duodenum (3 hpfs) site with highest eosinophil or mast cell counts

b AEC: Absolute Eosinophil Count

c Patients with ≥15 eos in 1 esophageal hpf

Substantial Symptom Improvement Over Time





Change in Symptoms Over Time

Total lirentelimab	TSS Mean Change from ENIGMA BL		
Exposure (Weeks) ^a	Baseline	Absolute	Percent
13-14 (n=55)	32	-15	-51%
51-52 (n=38)	34	-22	-66%
93-94 (n=25)	35	-26	-75%

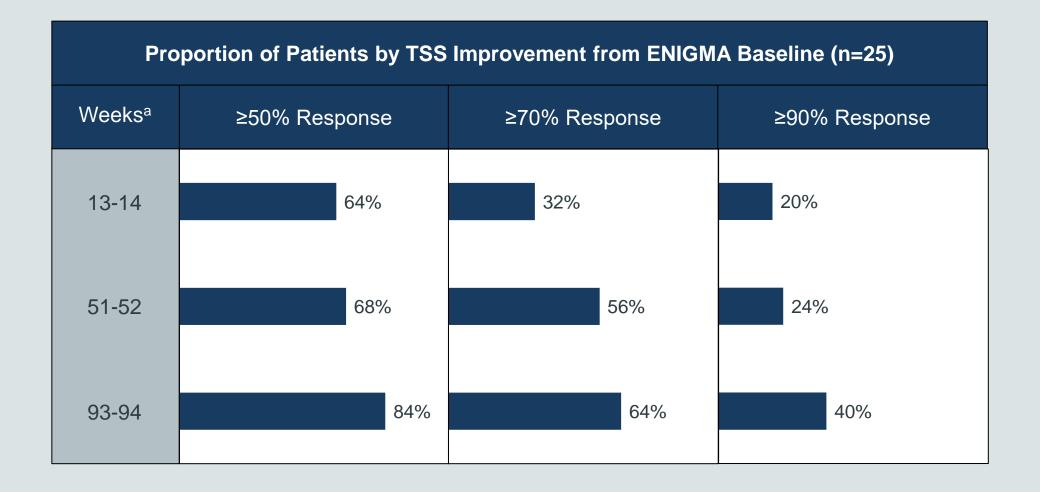


Change in Symptom Response Rate Over Time

Total lirentelimab	% of Patients (n) by TSS Improvement		
Exposure (Weeks) ^a	≥50%	≥70%	≥90%
13-14 (n=55)	58% (32/55)	25% (14/55)	15% (8/55)
51-52 (n=38)	74% (28/38)	55% (21/38)	18% (7/38)
93-94 (n=25)	84% (21/25)	64% (16/25)	40% (10/25)

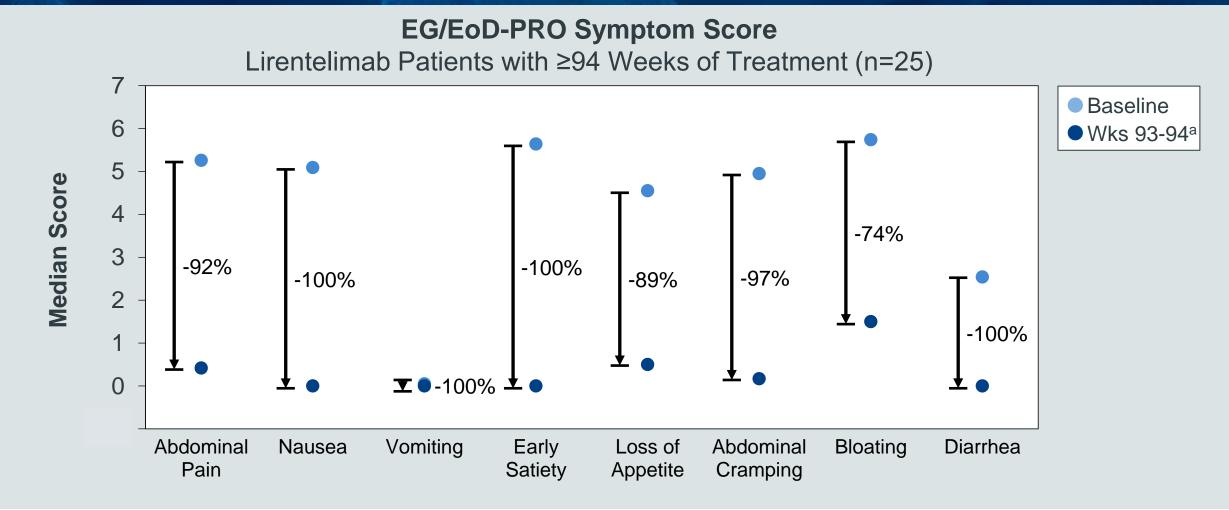


Symptom Response Rate in Patients with ≥94 Weeks of Lirentelimab Treatment





Improvement Across All Symptoms

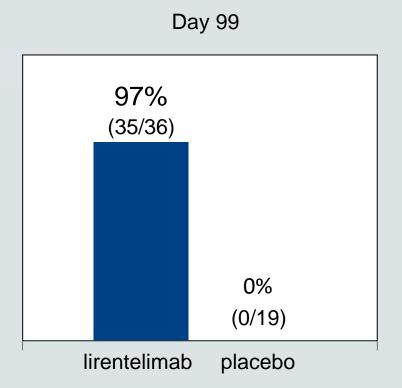


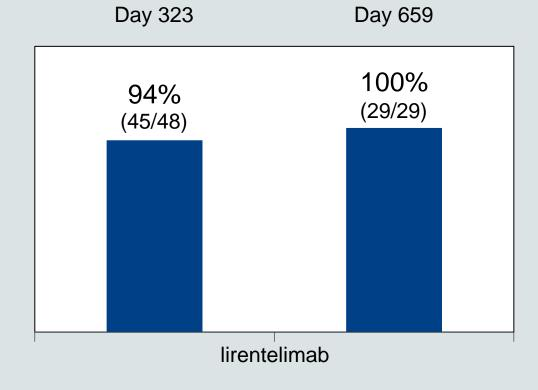


Sustained Histologic Remission on Lirentelimab

Proportion of Patients Meeting Histologic Remission Criteria

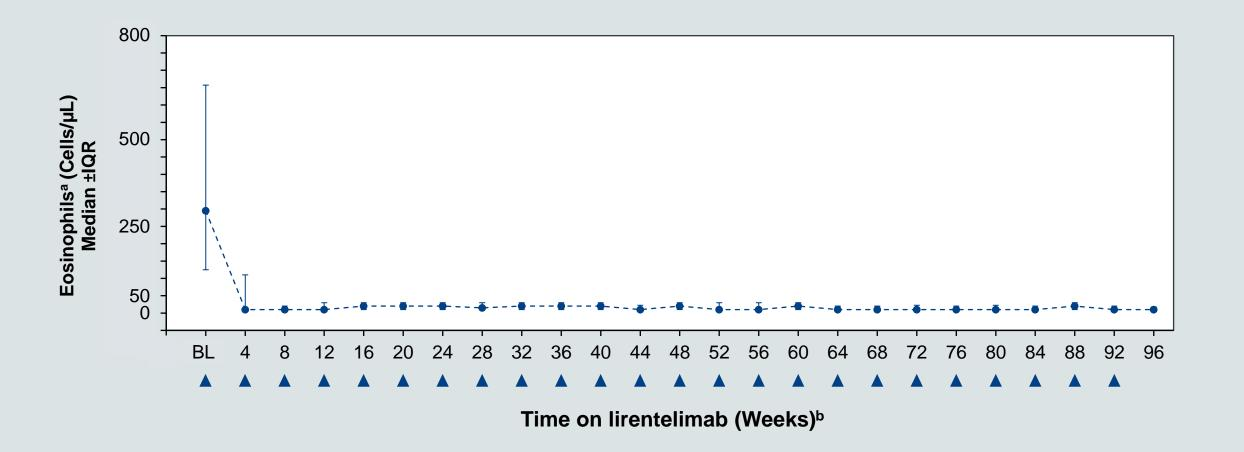
Eosinophils ≤4/hpf (Stomach) and/or ≤15/hpf (Duodenum)^a







Sustained Depletion of Blood Eosinophils





Safety Summary

Treatment-Emergent AEs in >5% of Patients

% of Patients, (n)	Total (n=58)
Infusion related reaction	33% (19)
Headache	16% (9)
Nasopharyngitis	16% (9)
Nausea	12% (7)
Anxiety	10% (6)
Blood creatine phosphokinase increased	10% (6)
Diarrhea	10% (6)
Influenza	10% (6)
Rash	9% (5)
Sinusitis	9% (5)
Urinary tract infection	9% (5)
Anemia	7% (4)
Fatigue	7% (4)
Hypertension	7% (4)
Neutrophilia	7% (4)
Oropharyngeal pain	7% (4)
Vomiting	7% (4)

- Generally well-tolerated
- Most common AE was mild to moderate infusion related reactions (IRR)
 - All were mild to moderate (flushing, feeling of warmth, headache, nausea, dizziness)
 - Mostly on first two infusions, greatly reduced or does not occur on subsequent infusions (prior to prednisone pre-treatment protocol)
- No drug-related serious AEs in OLE



Summary

- Long-term treatment with lirentelimab results in sustained histologic & symptomatic improvements in patients with EG and/or EoD with or without histologic EoE through week 94
 - Sustained response of blood and tissue eosinophil depletion
 - Symptomatic responses improved with increased duration of treatment
- Long-term treatment with lirentelimab was generally well-tolerated
- Additional lirentelimab studies:
 - Phase 3 randomized trial in EG and/or EoD (NCT04322604)
 - Phase 2/3 randomized trial in EoE (NCT04322708)



We thank the patients who participated in this study, the investigators, and all study staff

